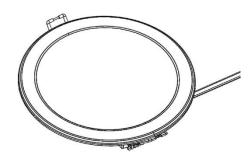


I.B.R.S / C.C.R.I. Numero 10461 5600 VB Eindhoven, The Netherlands Service Hotline:00800-74454775 © 2021 Signify Holding

Dismantling Recommendation on Disposal at End of Life

A. Composition Explanation – Downlight Type B

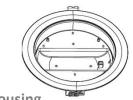
Followed drawings are references only



Main Parts



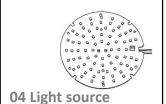




02 Housing



03 Springs



Other Parts (If included)

05 Screws	06 Connector box	07 Connector
-----------	------------------	--------------

The downlight luminaire is considered as a containing product which comprises:

01 Diffusor

The diffusor may have different shapes, such as Round, Square, Rectangle, Dome etc. Taking the Round as Example; The diffusor may have different surface finishing with matte, glossy, plate, 0-100% transparent etc.

02 Housing

The housing may have different shape and structure, which are based on design itself

03 Springs

The spring may have different length, width, and plastic cover

The light source is including on board driver, PCB with LEDs and AC/DC wires

Dismantling

• Type: Without permanent damage



Signify
I.B.R.S / C.C.R.I. Numero 10461
5600 VB Eindhoven, The
Netherlands
Service Hotline:00800-74454775
© 2021 Signify Holding

Dismantling Recommendation on Disposal at End of Life

C. Recommendation on Disposal

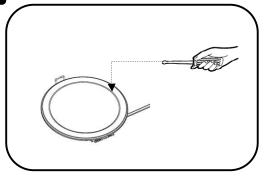
· Plastic part: Reuse and Recycling

· Electrical part: Incineration and disposal

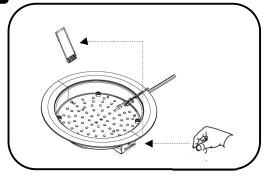
Metal part: Recycling

D. The Steps to Remove the Components

1 Using tool to pry the cover



2 Removing Springs



3 Removing out light source

