TER-9 | Multifunction digital thermostat



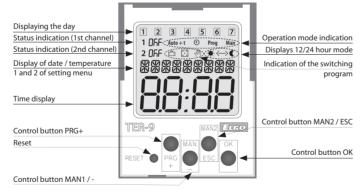
EAN code TER-9 /230V: 8595188124478

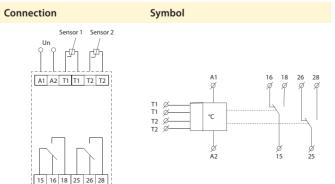
Technical parameters	TER-9	
Supply		
Number of function:	6	
Supply terminals:	A1 - A2	
Voltage range:	AC 230 V (AC 50 - 60 Hz) galvanically separated	l,
	AC/DC 24V galvanically unseparated	
Burden:	max. 4 VA	
Operating range:	-15 %; +10 %	
Type backup battery:	CR 2032 (3V)	
Measuring circuit		
Measuring terminals:	T1-T1 and T2-T2	
Temperature range:	-40 +110 °C (-40 +230 °F)	
Hysteresis (sensitivity):	in an adjustable range 0.5 5 °C (0.9 9 °F)	
Diference temperature:		
	adjustable 1 50 °C (34122 °F)	
Sensor:	thermistor NTC 12 kΩ at 25 °C (77 °F)	
Sensor failure indication:	displayed on the LCD	
Accuracy		
Measuring accuracy:	5 %	
Repeat accuracy:	< 0.5 °C (0.9 °F)	
Temperature dependance:	< 0.1 % / °C (°F)	
Output		
Number of contacts:	1x changeover for each output / SPDT, (AgNi)	
Current rating:	8 A / AC1	
Max. breaking capacity:	2000 VA / AC1, 240 W / DC	
Switching voltage:	250 V AC1 / 30 V DC	
Output indication:	symbol ON/OFF	
Mechanical life:	1x10 ⁷	
Electrical life (AC1):	1x10 ⁵	
Time circuit		
Power back-up:	up to 3 year	
Accuracy:	max. ±1 s per day, at 23°C (73.4 °F)	
Min. switching interval:	1 min	
Data stored for:	min. 10 years	
Program circuit		
Number of memory places:	100	
Program:	daily, weekly, yearly	
Data readout:	LCD display, with back light	
Other information		
Operating temperature:	-10 °C to 55 °C (14 °F to 131 °F)	
Storage temperature:	-30 °C to 70 °C (-22 °F to 158 °F)	
Electrical strength:	4 kV (power supply - output)	
Operating position:	any	
Mounting:	DIN rail EN 60715	
Protection degree:	IP20 terminals, IP40 from front panel	
Overvoltage category:	III.	
Pollution degree:	2	
Max. cable size (mm²):	solid wire max.1x 2.5 or 2x1.5 /	
• •	with sleeve max. 1x2.5 (AWG 12)	
Dimensions:	90 x 35.6 x 64 mm (3.5 x 1.4 x 2.5")	
Weight:	(230 V) 127 g (4.4 oz.) (24 V) 120 g (4.2 c	z.)
-	, , , , , , , , , , , , , , , , , , , ,	

- Digital thermostat with 6 functions and built-in time switch clock with day, week and year program. You can also limit temperature functions and courses this way in real time.
- Complex control of home and water heating, solar heating, etc.
- Two thermostats in one, two temperature inputs, two outputs with dry contact.
- Maximum universal and variable thermostat including all ordinary thermostat functions.
- Functions: two independent thermostats, dependent thermostat, differential thermostat, two level thermostat, zone-based thermostat, dead zone thermostat.
- Program setting of output functions, calibration of sensors according to reference temperature (offset).
- The thermostat is subject to the digital clock programs.
- Wide operating range of temperature settings, the possibility of measuring in °C and °F.
- Clear display of set and measured data on a backlit LCD.
- Power supply: AC 230 V or 24 V AC/DC (based on type of device).
- The time switch clock has a battery backup, which retains data in case of a power outage (reserve backup time - up to 3 years).
- Easy replacement of the backup battery through the plug-in module, no disassembling is required.
- Output contact 1x changeover / SPDT 8 A / 250 V AC1 for each output.
- 2-MODULE, DIN rail mounting.

Device description Sensor-Terminal Supply voltage terminal (A1)(A2) Sensor-Terminal 2 AA NANT Backlight display Control buttons Lead-sealing point Plug-in module for replacement of the backup battery 444 >>> Output - Channel 2 (26-25-28) Output - Channel 1(15-16-18)

Description of visual elements on the display

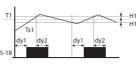





TER-9 | Multifunction digital thermostat

1. 2 independent single-stage thermostats

Heating functions



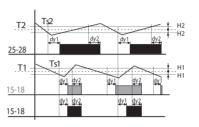
Heating functions



- <u>Legend:</u> Ts1 real (measured) temperature 1 Ts2 - real (measured) temperature 2
- T1 adjusted temperature T1
- T2 adjusted temperature T2 H1 - adjusted hysteresis for T1
- H2 adjusted hysteresis for T2 dy1 - set switching delay of the output
- dy2 set delay on output breaking
- 15-18 output contact (for T1)
- 25-28 output contact (for T2)

Classic function of thermostat, output contact switched until adjusted temperature is reached. Hysteresis eliminates frequent switching - output oscillation.

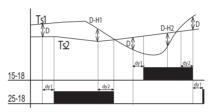
2. Depending functions of 2 thermostats



- <u>Legend:</u> Ts1 real (measured) temperature 1
- Ts2 real (measured) temperature 2 T1 adjusted temperature T1
- T2 adjusted temperature T2 H1 adjusted hysteresis for T1
- H2 adjusted hysteresis for T2 dy1- set switching delay of the output
- dv2 set delay on output breaking
- 25-28 output contact (for T2) 15-18 output contact (intersection T1 and T2)
- Output 15-18 is closed, if temperature of both thermostats is bellow an adjusted level. When any thermostat reaches adjusted level, the contact 15-18 opens.

Serial inner connection of thermostats (logic function AND).

3. Differential thermostat

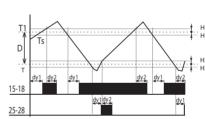


- <u>Legend:</u> Ts1 real (measured) temperature T1
- Ts2 real (measured) temperature T2 D adjusted difference
- dy1- set switching delay of the output
- dv2 set delay on output breaki
- 15-18 output contact (for T1) 25-28 output contact (for T2)

Switching of output corresponds with input, which has lower temperatures when diffference is exceeded.

Differencial thermostat is used for keeping two identical temperature e.g. in heating systems (boiler and reservoir), solar systems (collector - reservoir, exchanger), water heating (water heater, water distribution)etc.

4. 2-stage thermostat



- Ts real (measured) temperature
- T1 adjusted temperature
- T=T1-Ď
- D adjusted difference
- H1 adjusted hysteresis for T1 H2 adjusted hysteresis for T
- dy1- set switching delay of the output
- dv2 set delay on output breaking
- 15-18 output contact
- 25-28 output contact

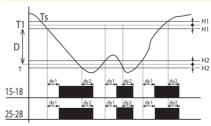
and the other one is auxiliary. The main boiler is managed according to set temperature and auxiliary boiler is switched in case temperature falls under set difference. Thus it helps to the main boiler in case outside temperature dramatically

Typical example of use for two-stage thermostat is e.g in boil-

er-room, where there are two biolers from which one is main

In the range of set difference (D) output 15-18 functions as normal thermostat to input 1 (type 1). In case temperature falls under set difference, second output switches too.

5. Thermostat with "WINDOW"

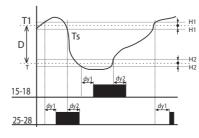


- <u>Legend:</u> Ts real (measured) temperature
- T1 adjusted temperature T=T1-D
- H1 adjusted hysteresis for T1 H2 - adjusted hysteresis for T
- dy1- set switching delay of the output dy2 set delay on output breaking
- 15-18 output contact 25-28 output contact

Output is closed (heating) only if temperature is within adjusted range. If temperature is out of range, the contact opens. T is set as T1-D.

The function is used for protection of gutters against freezing.

6. Thermostat with dead zone



s - real (measured) temperature T1 - adjusted temperature

T=T1-D

H1 - adjusted hysteresis for T1

H2 - adjusted hysteresis for T dy1- set switching delay of the output dy2 - set delay on output breaking

15-18 output contact (heating)

25-28 output contact (cooling)

In case of thermostat with a "dead zone", it is possible to set temperature T1 and a difference (respectively a width of dead zone D). If temperature is higher than T1, output contact of cooling switches ON; if the temperature gets bellow T1, the contact switches OFF.

If the temperature gets bellow temperature T, the contact of heating switches ON and it switches OFF when temperature T is exceeded. This function can be used for example for automatic air warming and cooling in ventilation so the sit is always within the range T1 and T.

103